# TERM OF REFERENCE (TOR) INTERNATIONAL CONFERENCE ON INDUSTRIAL, MECHANICAL, ELECTRICAL, AND CHEMICAL ENGINEERING (ICIMECE 2023)

Dear Author(s),

Welcome to ICIMECE 2023, We are delighted to invite you to participate in the 8th International Conference on Industrial, Mechanical, Electrical and Chemical Engineering 2023 (ICIMECE 2023), which will be held as hybrid conference (in-person and virtual) from October 30th 2023, with the physical conference conducted at Lombok, Nusa Tenggara Barat. The conference theme is 'Empowering Innovations Through Green Technologies for a Sustainable Future'. The conference will address the energy harvesting and conversion, advanced materials for energy, electronic and mechanical system for energy conservation, renewable energy, smart city, intelligent systems for energy, green computing, and artificial intelligent. The implementation began with a keynote speaker panel session as a form of appreciation to all participant.

After the keynote speaker panel session, a parallel session will be held, where the speakers/presenters will be divided into several virtual classes. The paper presentation process is carried out by playing a video presentation from Mr/Mrs for a maximum of 10 minutes, after which a live question and answer session continues for 5 minutes guided by the moderator for each class. Therefore, we ask for the willingness of all presenters to make video presentations of their scientific papers using the guidelines that we have attached in table 1.

Best Regards,

Conference Chair

Joko Harivono.

## A. GUIDELINES FOR RECORDING VIDEO PRESENTATIONS FOR AUTHORS

Table 1 Guidelines for Making Video Presentation Recordings

No.	Item	Information
1.	Video Duration	10 minutes
2.	Views on video	Presenter/speaker in frame with presentation material:  • Main screen: Presentation materials (power point or PDF)  • Insert screen (in the corner): Face of the presenter/speaker
3.	Views of presentation	<ul> <li>Orientation: Landscape</li> <li>Format name: IDNumber_Title</li> <li>Use the virtual background provided by the committee         Link Virtual background: https://drive.google.com/drive/folders/19 DsyHiI7h1-Qp6bze4HiQjlgIOFvE9U5?usp=sharing     </li> </ul>
4.	Outline the content of the presentation and allocation of presentation time	<ul> <li>Introduction and Literature review: 2 minutes</li> <li>Research Method: 1 minute</li> <li>Results and Discussion: 6 minutes</li> <li>Conclusion and Recommendations: 1 minute</li> <li>Q&amp;A Session Details</li> <li>Duration: 5 minutes and will be guided by a moderator</li> <li>Process: Questions to be asked in the Zoom Zoom</li> </ul>



5.	Recording technique	Use an adequate application program to
] .	recording technique	display presentation material on the main
		screen and the face of the
		presenter/speaker on the insert screen
		-
		Recommended to use Zoom or Gmeet for
		smaller files (guide to record presentations with zoom attached).
		Recommended use of the device headset
		so that the sound can be heard clearly
		• The presenter/speaker is in a closed room
		with a relatively plain background (not
		many objects) and free from other sound
		interference, so there is no noise in the
		virtual background
		<ul> <li>Participants wear neat and polite</li> </ul>
		clothing
6.	Video collection techniques	• Videos are uploaded to Google Drive
		ICIMECE 2023 via "Upload Video" in
		<b>G-Form</b> provided by the committee
		• The maximum file that can be sent is
		<b>100Mb.</b> So make sure the participant's
		video size is under <b>100Mb</b>
		• The ICIMECE 2023 committee will
		download the presenter video based on
		the Google Drive.
		• The maximum deadline for submission
		video to the committee is 28 October
		2023

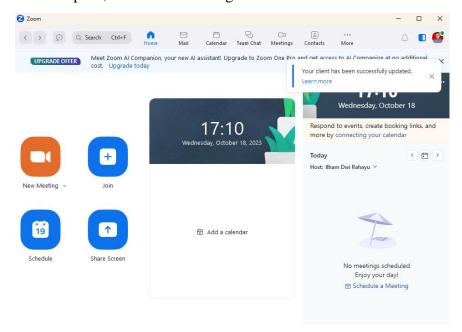
Important Note: All Times are in Lombok/WITA (Lombok GMT+8)

### **B. [ATTACHMENT Important Links for ICIMECE 2023**

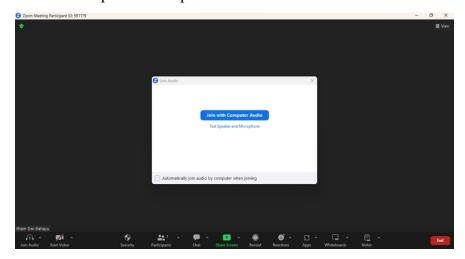
1. Google Form link for ICIMECE 2023 presentation video collection.

https://forms.gle/7QtMJrqA5aphuqJi6

- 2. Procedures for recording using Zoom:
  - a. Click the Zoom application
  - b. Once it opens, click New Meeting



c. Do the Microphone and Speaker Test first





d. Turn on Camera and Microphone



e. Click Share Screen



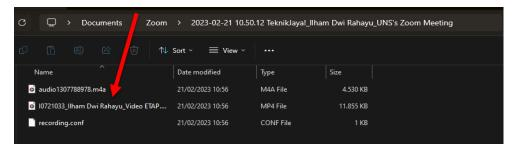
- f. Search for the Presentation File that you Created
- g. Click Record to start recording, use the arrows to move the presentation slides
- h. Record video for a maximum of 10 minutes.



i. After finishing the presentation, click stopped



- j. Click End, and click leave meeting.
- k. Your recording file is converted and directed to the video storage file.



1. Select Video and save it to Google Drive. Make sure the file sharing settings are open

#### **Contact Person:**

Joko Hariyono +62 813-6777-0435



		Virtual Conference	e			
13:00 - 15:00	Parallel Session I					
	Symposium I					
	Time	Zoom 1		Zoom 2		
	13.00 - 13.15	005		035		
	13.15 - 13.30	008		036		
	13.30 - 13.45	014		054		
	13.45 - 14.00	019		058		
	14.00 - 14.15	020		060		
	14.15 - 14.30	026		066		
	14.30 - 14.45	030		067		
	14.45 - 15.00	033			080	
	15.00 - 15.15	088			158	
	15.15 - 15.30	096			181	
	15.30 - 15.45	105			119	
	15.45 - 16.00	109		174		
	16.00 - 16.15	018			102	
		Symposium II				
	Time	Zoom 3	Zoo	m 4	Zoom 5	
	13.00 - 13.15	007	12	27	150	
	13.15 - 13.30	010	12	28	152	
	13.30 - 13.45	013	13	34	153	
	13.45 - 14.00	063		35	154	
	14.00 - 14.15	078		36	155	
	14.15 - 14.30	093		15	157	
	14.30 - 14.45	122		17	160	
	14.45 - 15.00	124	12	40	163	
	Time	Zoom 6	Zoo	m 7	Zoom 8	
	13.00 - 13.15	167	02	23	040	
	13.15 - 13.30	069	02	24	041	
	13.30 - 13.45	179	02	25	043	
	13.45 - 14.00	186	02		044	
			31	045		
	14.15 - 14.30	004	03	32	046	



	14.30 - 14.45	009	034	047		
	14.45 - 15.00	015	038	048		
	15.00 - 15.15	141	091	130		
	15.15 - 15.30	017	092	164		
	15.30 - 15.45	076	099	171		
	15.45 - 16.00	090	107	176		
	16.00 - 16.15	089	117			
15.00 - 17.00	Parallel Session II					
	Symposium II					
	Time	Zoom 3	Zoom 4	Zoom 5		
	Time 15.00 - 15.15	<b>Zoom 3</b> 050	<b>Zoom 4</b> 070	<b>Zoom 5</b> 115		
	15.00 - 15.15	050	070	115		
	15.00 - 15.15 15.15 - 15.30	050 051	070 071	115 116		
	15.00 - 15.15 15.15 - 15.30 15.30 - 15.45	050 051 052	070 071 074	115 116 118		
	15.00 - 15.15 15.15 - 15.30 15.30 - 15.45 15.45 - 16.00	050 051 052 055	070 071 074 082	115 116 118 121		
	15.00 - 15.15 15.15 - 15.30 15.30 - 15.45 15.45 - 16.00 16.00 - 16.15	050 051 052 055 059	070 071 074 082 085	115 116 118 121 123		